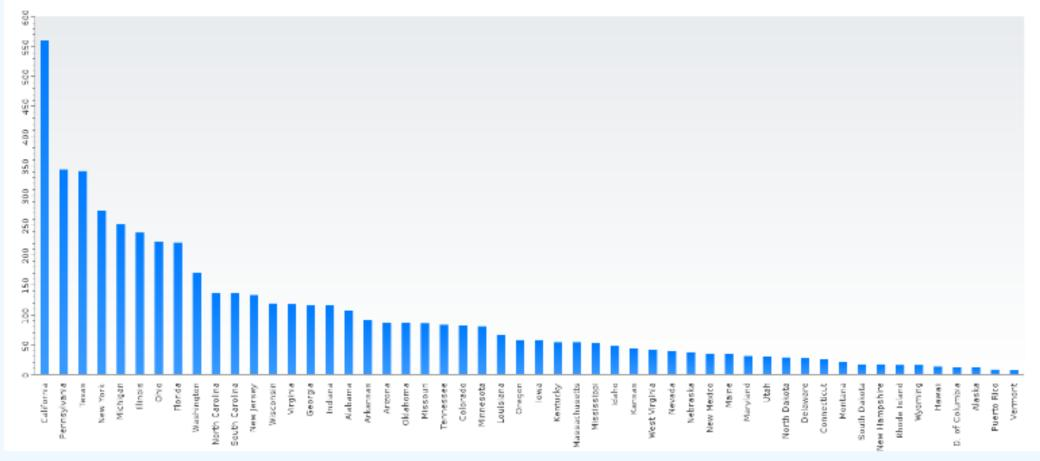
Applying to Residency

Where to start

1. There are A LOT of programs available

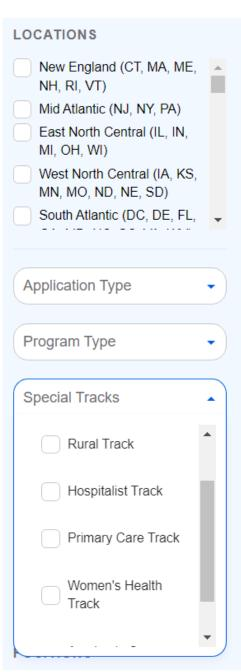
Family Medicine Residency Positions Offered and Filled



```
1. California (560)
         2. Pennsylvania (343)
         3. Texas (341)
         4. New York (274)
         5. Michigan (252)
         6. Illinois (237)
         7. Ohio (222)
         8. Florida (221)
         9. Washington (170)
        10. North Carolina (136)
         11. South Carolina (136)
        12. New Jersey (133)
        13. Wisconsin (119)
        14. Virginia (118)
        15. Georgia (116)
        16. Indiana (116)
        17. Alabama (107)
        18. Arkansas (91)
        19. Arizona (87)
        20. Oklahoma (87)
        21. Missouri (86)
        22. Tennessee (83)
        23. Colorado (82)
3M 24. Minnesota (80)
        25. Louisiana (66)
        26. Oregon (58)
        27. lowa (58)
        28. Kentucky (54)
        29. Massachusetts (53)
        30. Mississippi (52)
        31. Idaho (47)
        32. Kansas (44)
        33. West Virginia (41)
        34. Nevada (38)
        35. Nebraska (37)
        36. New Mexico (35)
        37. Maine (34)
        38. Maryland (31)
        39. Utah (29)
        40. North Dakota (28)
        41. Delaware (27)
        42. Connecticut (25)
        43. Montana (20)
        44. South Dakota (17)
        45. New Hampshire (16)
        46. Rhode Island (15)
        47. Wyoming (15)
        48. Hawaii (13)
        49. District of Columbia (12)
        50. Alaska (12)
        51. Puerto Rico (8)
        52. Vermont (6)
```



2. Location is an easy way to narrow your choices





Explore Programs

Refine by × Clear Filters Location State \square AK \Box AL \square AR \Box AZ □ CA □ co □ CT □ GA □ KS □ KY \square MA \square MI \square MN \square MS \square MT \square MO + Show more Region @ ☐ Central □ Northeast ☐ Southern ☐ Western Zip Code ?

-AND-

25

Distance (in miles)

Apply Zip Code & Distance

Polarizing factors

6 months of inpatient months

Many more months

2 months of OB

Many more months

Your interests

• Rural medicine, ultrasound, wilderness medicine, transgender care, family planning, integrative medicine, addiction medicine, osteopathic medicine, etc

Location

Size of program

Med/OB

Ease of narrowing

Interests

3. Most program are largely the same

• 100 hr or 1 month - health system management experiences

• 300 hr or 3 months – elective experiences

```
• 600 hr or 6 months – care of adult hospitalized patients
• 200 hr or 2 months – ED setting
• 200 hr or 2 month - care of ill children in hospital and/or ED
• 200 hr or 2 months – c
                                 24 months outlined
• 200 hr or 2 months – ca
• 200 hr or 2 months – p
                             2/3 of residency breakdown is the same across the board
• 100 hr or 1 month - ICI
• 100 hr or 1 month - care of older patient
• 100 hr or 1 month - care of surgical patients
• 100 hr or 1 month - care of women with gynecologic issues
```

ACGME Family Med Requirements (pg 30-33)

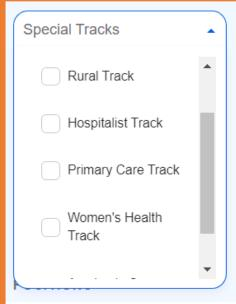


FREIDA™

Search Programs

Explore Specialties

New England (CT, MA, ME, NH, RI, VT) Mid Atlantic (NJ, NY, PA) East North Central (IL, IN, MI, OH, WI) West North Central (IA, KS, MN, MO, ND, NE, SD) South Atlantic (DC, DE, FL, Application Type





Explore Programs

Refine by

× Clear Filters

Location

State

- □ AK □ AL □ AR □ AZ □ CA □ CO
- □CT □DC □DE
- □FL □GA □HI
- OIA OID OIL
- □IN □KS □KY
- □LA □MA □MD
- □ME □MI □MN
- □MO □MS □MT
- + Show more

Region @

- ☐ Central
- □ Northeast
- Southern
- ☐ Western

Zip Code 🚱

-AND -

Distance (in miles)

25

Apply Zip Code & Distance

My approach

- 1. Little geographic preference eliminated deep South
- 2. Light medicine / medium OB
- 3. Interests: many

Goal: rural medicine

How: open-minded

Search: very broad, curriculum-based

282 UK - Hazard

https://ruralhealth.med.uky.edu/east-kentucky-family-medicine-residency-program-curriculum

Further refinement after interviews

- Fit with residents/faculty
- Location info:
 - Median home price
 - Population, median age, crime rate
 - Temp high/low, sunny days, avg rain/snowfall,